June quarter 2020



This is not personal advice. It does not consider your objectives or circumstances. Please refer to the Important Notice.

### CONTACT:

Benjamin Kelleher Managing Director Retail & Business Banking Telephone: +64 9 252 2289 benjamin.kelleher@anz.com

### Miles Workman Senior Economist

Telephone: +64 4 382 1951 Miles.Workman@anz.com

The ANZ Business Micro Scope is a quarterly indicator which focuses on the prospects of small businesses across New Zealand. The survey was launched in March 2012 to address a lack of ongoing research specific to the small business sector. The Micro Scope covers a range of key business intentions and views on prospects for both respondents' own businesses and the wider economy. The figures in this release cover the three months to June 2020.

The survey includes responses from approximately 200 small firms, comprising two tiers: the "micro-sized" segment (up to 5 staff) and the "intermediate" segment (6 to 20 employees). The sample is taken from the ANZ Business Outlook survey, which covers micro up to large businesses. Comparisons prior to March 2012 are calculated by extracting corresponding data on small businesses from that survey, which goes back to December 1999.

## **COVID** crisis wreaks havoc on small firm confidence

### Summary

- The COVID-19 crisis has wreaked havoc of small firm business confidence.
- Growth indicators also sunk, although an early look at July monthly data suggests confidence is returning.
- Regulatory requirements are still the biggest problem faced by small firms, but low turnover is gaining a lot more attention in the post-COVID business environment.
- The domestic economy is the most important consideration when small firms make investment decisions. The global economy is also firmly in focus.

Small firm business confidence plunged in the June quarter with COVID-19 wreaking havoc on sentiment. A net 48% of small businesses feel pessimistic about general business conditions in the year ahead.

Our composite growth measure for small firms – a proxy for GDP growth – sunk to its lowest level, surpassing that seen during the Global Financial Crisis. The composite measure has been low by historical standards since the December 2017 quarter. The COVID-19 induced halt in activity pushed the composite measure 14%pts lower to -24; the lowest point since we started measuring this data in 1999. The composite measure is based on growth indicators such as firms' own activity outlook, hiring and investment intentions, and profit expectations. All four growth indicators plummeted this quarter, relative to last. Unprecedented monetary and fiscal stimulus have been put in place to cushion the blow. But with sectors like international tourism stopped entirely, policy can only do so much. Encouragingly, monthly readings from April to July suggest confidence is slowly returning for small firms, but all indicators remain in contractionary territory.

80 30 60 25 40 20 Weigh 15 20 10 0 5 net 0 -20 R : balan -5 -10ន៊ិ -40 -15 -60 -20 -80 -25 06 08 10 12 14 16 Business confidence (LHS) Composite growth measure (RHS)

Figure 1. Small business confidence and composite growth measure

Source: ANZ Research

Figure 2. Own activity<sup>1</sup>



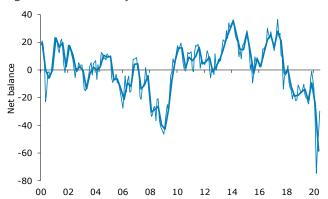
Figure 3. Hiring intentions



Figure 4. Investment



Figure 5. Profitability



# Expectations of their own activity fell a whopping 29%pts to a net 38% of small firms eyeing up slower activity over the year ahead.

Retail firms are the least optimistic; already grappling with competition from online retailers, small firms in this sector are now reeling from the absence of tourists, changes in workplace flexibility and a gloomy outlook for employment and household incomes. The most optimistic is the agriculture sector, yet a net 32% of firms expecting a fall in activity is hardly anything to celebrate. Looking forward, the early read on the July month showed a vast improvement at -5%

Hiring intentions slumped to a net 36% expecting to shed jobs over the year – the lowest ever print in the timeseries. It is gloomy across the board with all sectors lying within a net negative range of 30%-40%. Some of the supportive policy measures have cushioned the blow, principally the wage subsidy and its extension. But these policies are set to roll off in September and the inevatibility of extremely difficult businesses conditions, including the economic hole that international tourism once occupied, will become apparent in time. However, the early read for July shows a sharp rebound has begun.

Investment intentions followed suit, falling to its lowest ever level with a net 30% of small firms expecting to reduce investment over the next year. All sectors fell by 20-30%pts, indicating that firms are holding back until the outlook is clearer. Manufacturing and construction, at negative 19% and 20% respectively, are leading the pack while agriculture small firms are all but done investing for now at -49%. However, the July data suggests some improvement is on the cards for Q3.

Small business profit expectations plummeted further in June. A net negative 58% of small firms expect profits to deteriorate. It's sombre reading when the least pessimistic sector comes in at -43% (construction). Agriculture is the most pessimistic at -78%; relatively robust export prices will be welcomed, but the elevated NZD, recent drought conditions, and the very weak global economic backdrop will be weighing. Compliance, competition, difficulty passing on higher costs and difficult domestic conditions are also weighing. And while the July montly data bounced backstrongly, there's still a long way to go.

<sup>2</sup> Linked Employer-Employee Dataset (LEED). Latest data is for March 2019 at time of writing.

<sup>&</sup>lt;sup>1</sup> Figures 2:6 include the normal quarterly average as well as the monthly data to show the impact of COVID-19.

Figure 6. Biggest problem faced 3

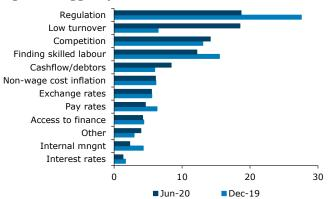


Figure 7. Investment decisions drivers

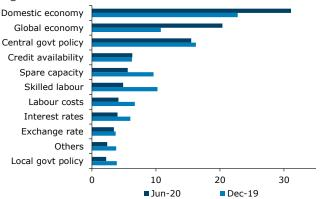


Figure 7. Sectoral composite business sentiment measure: small firms



Source: ANZ, Statistics NZ

Figure 6 shows how the weightings for the biggest problems faced by small businesses have changed since December (the March survey was taken in the midst of the lockdown pandemonium, making the results difficult to interpret). **Regulation is the most important problem according to small firms, but low turnover has gained a lot more attention.** 

Competition from other businesses and finding skilled labour are the other major problems.

We also ask firms every three months about what is driving their investment intentions. As noted above, investment intentions are staging a comeback from deeply negative territory. The domestic economic outlook was, unsurprisingly, the biggest driver by a long shot. COVID-19 is having a devastating impact the world over, including our trading partners, hence the global outlook comes in a distant second, followed by central government policy.

Notably, spare capacity and skilled labour shortages have taken a back seat. The once tight labour market is quickly turning.

Our small business composite growth measure fell dramatically across all sectors. None were spared as growth indicators fell across the board. The quick phasing through alert levels should help support a sharp rebound in activity in Q3, but the medium-term outlook remains weak.

Support measures, such as the Business Finance Guarantee Scheme and Small Business Cashflow Loan Scheme will be helping. But these policies are set to roll off in September and December respectively, and global and domestic demand is unlikely to be ready to completely pick up the slack by then.

 $<sup>^{3}</sup>$  Weighted using a score of 3 points for a 1st ranking, 2 for 2nd and 1 for  $3^{rd}$ , then scaled to 100 (ie a relative % weight) to allow better comparison across groups.

	Small				Large			
				Jun 20				Jun 20
Composite Measure	-4.4	1.7	-10.1	-23.7	-0.3	1.8	-7.6	-27.4
Business Confidence	-49.9	-27.7	-43.5	-47.5	-50.3	-27.0	-38.7	-47.7
Activity Outlook	-0.3	8.6	-8.6	-37.8	2.7	9.2	-5.7	-42.6
Exports	-2.0	-0.7	-14.2	-30.9	5.0	6.9	-13.6	-30.4
Investment	-6.7	0.7	-3.7	-30.1	-1.0	5.6	-3.4	-35.2
Capacity Utilisation	1.5	5.8	0.9	-24.1	2.2	7.8	-1.0	-29.0
Residential Construction	-4.2	8.1	-2.1	-45.5	-10.3	-7.3	2.7	-51.1
Commercial Construction	-7.4	2.7	-6.3	-50.3	-9.2	-2.2	-10.8	-47.0
Employment	-7.2	2.6	-9.2	-36.1	-7.8	-2.4	-11.8	-51.1
Profits	-21.9	-9.3	-24.4	-58.5	-17.5	-9.6	-20.2	-56.4
Costs	NA	48.1	46.1	28.5	NA	49.7	44.8	21.7
Pricing Intentions	18.4	23.0	20.6	-4.4	23.0	27.1	21.4	-2.8
Ease of Credit	-41.3	-36.3	-35.9	-42.7	-39.7	-36.5	-42.5	-47.8
Inflation Expectations	1.7	1.7	1.7	1.5	1.7	1.7	1.7	1.3
Agriculture	-7.2	-6.9	-24.3	-32.3	6.4	15.0	-15.0	-35.4
Manufacturing	-4.3	2.8	-10.5	-21.5	2.1	4.8	-9.2	-25.2
Construction	-15.7	-3.0	-1.4	-14.7	-15.6	-7.1	-7.0	-23.1
Retail	-12.5	-6.4	-14.0	-21.6	6.9	8.6	-11.0	-31.2
Services	0.4	7.6	-5.9	-23.8	-0.8	-1.0	-6.6	-28.3
Auckland	-6.0	-1.3	-11.7	-25.5	4.4	-0.2	-3.1	-25.3
Wellington	2.5	12.0	0.4	-15.8	1.4	9.6	-12.8	-22.6
Rest of North Island	-7.6	-1.4	-13.6	-28.3	2.2	-0.1	-1.7	-30.0
Canterbury	-11.6	-5.9	-17.5	-26.2	-16.0	-0.1	-19.7	-23.0
Rest of South Island	2.8	6.0	-7.0	-20.5	-7.6	0.1	-23.1	-48.6

Source: ANZ Business Outlook survey. The definition of business size is based on the number of employees in the following way: Small 0-20 and Large 21+. The data is net balance (% up/improve minus % down/worsen), except for inflation expectations.



### Important notice

#### 1. Distribution

This publication is intended for distribution to persons resident in **New Zealand** only. Distribution to persons residing outside of New Zealand is neither authorised nor permitted by ANZ. This publication is intended to be of a general nature, does not take into account your financial situation or goals, and is not a personalised adviser service under the Financial Advisers Act 2008.

### 2. Disclaimer

Except if otherwise specified above, this publication is issued and distributed in your country/region by ANZ, on the basis that it is only for the information of the specified recipient or permitted user of the relevant website (collectively, "recipient"). This publication may not be reproduced, distributed or published by any recipient for any purpose. It is general information and has been prepared without taking into account the objectives, financial situation or needs of any person. Nothing in this publication is intended to be an offer to sell, or a solicitation of an offer to buy, any product, instrument or investment, to effect any transaction or to conclude any legal act of any kind. If, despite the foregoing, any services or products referred to in this publication are deemed to be offered in the jurisdiction in which this publication is received or accessed, no such service or product is intended for nor available to persons resident in that jurisdiction if it would be contradictory to local law or regulation. Such local laws, regulations and other limitations always apply with non-exclusive jurisdiction of local courts. Before making an investment decision, recipients should seek independent financial, legal, tax and other relevant advice having regard to their particular circumstances.

The views and recommendations expressed in this publication are the author's. They are based on information known by the author and on sources which the author believes to be reliable, but may involve material elements of subjective judgement and analysis. Unless specifically stated otherwise: they are current on the date of this publication and are subject to change without notice; and, all price information is indicative only. Any of the views and recommendations which comprise estimates, forecasts or other projections, are subject to significant uncertainties and contingencies that cannot reasonably be anticipated. On this basis, such views and recommendations may not always be achieved or prove to be correct. Indications of past performance in this publication will not necessarily be repeated in the future. No representation is being made that any investment will or is likely to achieve profits or losses similar to those achieved in the past, or that significant losses will be avoided. Additionally, this publication may contain 'forward looking statements'. Actual events or results or actual performance may differ materially from those reflected or contemplated in such forward looking statements. All investments entail a risk and may result in both profits and losses. Foreign currency rates of exchange may adversely affect the value, price or income of any products or services described in this publication. The products and services described in this publication are not suitable for all investors, and transacting in these products or services may be considered risky. ANZ and its related bodies corporate and affiliates, and the officers, employees, contractors and agents of each of them (including the author) ("Affiliates"), do not make any representation as to the accuracy, completeness or currency of the views or recommendations expressed in this publication. Neither ANZ nor its Affiliates accept any responsibility to inform you of any matter that subsequently comes to their notice, which may affect the accuracy, completeness or currency of the information in this publication.

Except as required by law, and only to the extent so required: neither ANZ nor its Affiliates warrant or guarantee the performance of any of the products or services described in this publication or any return on any associated investment; and, ANZ and its Affiliates expressly disclaim any responsibility and shall not be liable for any loss, damage, claim, liability, proceedings, cost or expense ("Liability") arising directly or indirectly and whether in tort (including negligence), contract, equity or otherwise out of or in connection with this publication.

If this publication has been distributed by electronic transmission, such as e-mail, then such transmission cannot be guaranteed to be secure or error-free as information could be intercepted, corrupted, lost, destroyed, arrive late or incomplete, or contain viruses. ANZ and its Affiliates do not accept any Liability as a result of electronic transmission of this publication.

ANZ and its Affiliates may have an interest in the products and services described in this publication as follows:

- They may receive fees from customers for dealing in the products or services described in this publication, and their staff and introducers of business may share in such fees or receive a bonus that may be influenced by total sales.
- They or their customers may have or have had interests or long or short positions in the products or services described in this publication, and may at any time make purchases and/or sales in them as principal or agent.
- They may act or have acted as market-maker in products described in this publication.

ANZ and its Affiliates may rely on information barriers and other arrangements to control the flow of information contained in one or more business areas within ANZ or within its Affiliates into other business areas of ANZ or of its Affiliates.

Please contact your ANZ point of contact with any questions about this publication including for further information on the above disclosures of interest.